

Н

GCSE (9–1) Mathematics J560/04 Paper 4 (Higher Tier) Sample Question Paper

Date – Morning/Afternoon

Time allowed: 1 hour 30 minutes

You may use:

- · A scientific or graphical calculator
- · Geometrical instruments
- · Tracing paper



First name	
Last name	
Centre number	Candidate number

INSTRUCTIONS

- Use black ink. You may use an HB pencil for graphs and diagrams.
- Complete the boxes above with your name, centre number and candidate number.
- · Answer all the questions.
- Read each question carefully before you start to write your answer.
- Where appropriate, your answers should be supported with working. Marks may be given for a correct method even if the answer is incorrect.
- · Write your answer to each question in the space provided.
- Additional paper may be used if required but you must clearly show your candidate number, centre number and question number(s).
- Do **not** write in the bar codes.

INFORMATION

- The total mark for this paper is **100**.
- The marks for each question are shown in brackets [].
- Use the π button on your calculator or take π to be 3.142 unless the question says otherwise.
- This document consists of 20 pages.

Answer all the questions

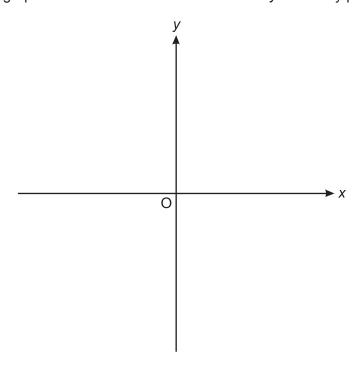
1		ice cakes weigh a total of 130 g. re are 329 calories in 100 g of rice cakes.	
	Hov	w many calories are there in one rice cake?	
			calories [3]
2	A ci	rcular table top has radius 70 cm.	
	(a)	Calculate the area of the table top in cm ² , giving your answer as a	multiple of π .
			(a) cm ² [2]
	(b)	The volume of the table top is $17150\pi\text{cm}^3$.	
		Calculate the thickness of the table top.	
			(b) cm [2]

3	The	e value of a car £ V is given by		
		$V = 20000 \times 0.9^t$		
	whe	ere t is the age of the car in complete years.		
	(a)	Write down the value of V when $t = 0$.		
	(b)	What is the value of V when $t = 3$?	(a) £[1	נו
			(b) £[2	2]

(c) After how many complete years will the car's value drop below £10 000?

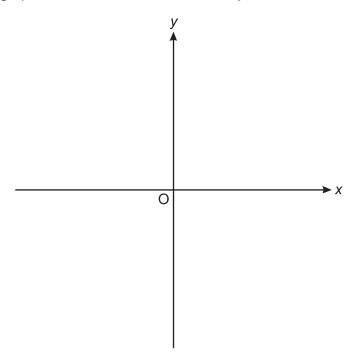
(c)[2]

4 (a) (i) Sketch a graph on the axes below that shows that y is directly proportional to x.



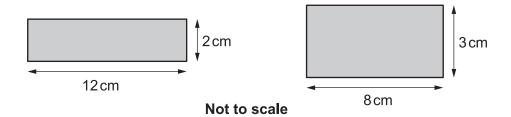
[2]

(ii) Sketch a graph on the axes below that shows $y = x^3$.

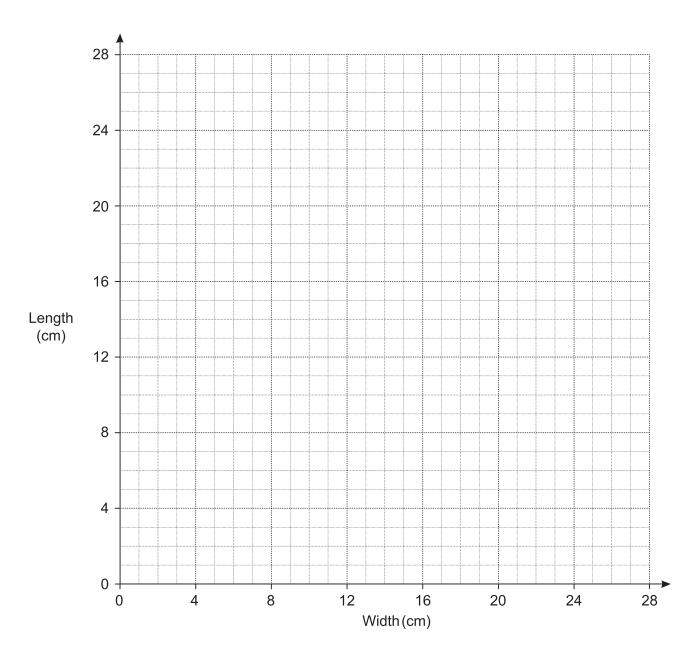


[2]

(b) It is possible to draw many rectangles that have area 24 cm². Here are two of them.



- (i) Plot the dimensions of these two rectangles on the grid below. [1]
- (ii) Complete the graph to show the relationship between length and width for rectangles with area 24 cm². [3]



- **5** Kieran, Jermaine and Chris play football.
 - Kieran has scored 8 more goals than Chris.
 - Jermaine has scored 5 more goals than Kieran.
 - Altogether they have scored 72 goals.

How many goals did they each score?


Kieran	
Jermaine	
Chris	

[5]

6	Peter makes a large amount of pink paint by mixing red and white paint in the ratio 2 : 3.
	Red paint costs £80 per 10 litres. White paint costs £5 per 10 litres.
	Peter sells his pink paint in 10-litre tins for £60 per tin.
	Calculate how much profit he makes for each tin he sells.
	C [E]
	£[5]
	£[5]
	£[5]
	£[5]
	£[5]
	£[5]
	£[5]
	£[5]
	£[5]
	£[5]
	£[5]

He carries out an ex	xperir			other st this											
Dan and Ethan sit back-to-back. Ethan rolls an ordinary fair dice. Ethan then thinks about the number on the dice while Dan tries to predict this number.															
(a) In 300 attempts guessing?	s, hov	v maı	пу со	rrect	predi	ctions	wou	ld yoı	и ехр	ect D	an to	make	e if he	e was	ju
											(a)				
(b) The results of t	ho fir	ot 15	atton	anto c	aro ch	OWD	in the	table							
(b) The results of t				1	ı	ı			I						
Ethan's number Dan's prediction	2	6 4	5 3	3	2	1 6	5 1	1 6	3	3	2	6	1 	6	
Matching pair	1	-	3	'	\(0	'	0	7	3		✓ /	J		
(i) the first fiv	e alle	inpis	,												
											(b)(i)				
(ii) all 15 atter	npts.										(b)(i)				
(ii) all 15 atter	mpts.											······)			
(ii) all 15 atter (c) Use answers from thinking.		a) and	d (b)	to co	mmer	nt on	Dan's	s belie	ef tha		(ii)			
(c) Use answers fr		a) and	d (b)	to coi	mmer	nt on	Dan's	s belie	ef tha		(ii)			
(c) Use answers fr		a) and	d (b)	to coi	mmer					t he k	(ii))	t Etha	an is	

8 (a) A function is represented by the following function machine.



(i) A number is input into the machine.
The output is used as a new input.
The second output is 11.

Work out the number that was the first input.

(a)(i)[2]


(ii) A number is input into the machine.

The output given is the same number.

Work out the number.

(ii)[3]

(b) Another function machine is shown below.

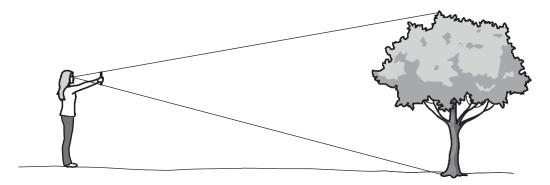


If the Input is 3, the Output is 5. If the Input is 7, the Output is 25.

Use this information to fill in the two boxes.

[3]

9 (a) Anna estimates the height of a tree.



Anna holds a ruler vertically so the height of the tree is exactly covered by the ruler. She is 20 metres from the tree.

The ruler is 30 cm long.

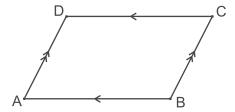
The horizontal distance from her eyes to the ruler is 60 cm.

Calculate an estimate of the height of the tree.

	(a) m [3]
b)	Give two reasons why this method may not be suitable to estimate the height of a very tall building.
	1
	2

[2]

10 ABCD is a parallelogram.



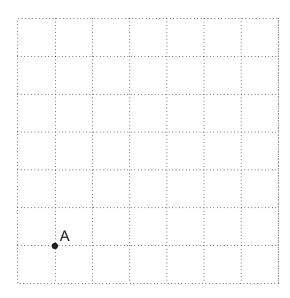
Prove that triangle ABD is congruent to triangle CDB.

[3]

11	(a)	Give one reason why 0 is an even number.
		[1]
	(b)	The lengths of the sides of a right-angled triangle are all integers.
	(5)	Prove that if the lengths of the two shortest sides are even, then the length of the third side must also be even.
		[3]
12	(a)	Without using a calculator, show that $\sqrt{20} = 2\sqrt{5}$. [2]

(b) The point A is shown on the unit grid below. The point B is $2\sqrt{5}$ units from A and lies on the intersection of two grid lines.

Mark **one** possible position for B.



13 The volume of Earth is $1.08 \times 10^{12} \, \text{km}^3$. The volume of Jupiter is $1.43 \times 10^{15} \, \text{km}^3$.

How many times larger is the radius of Jupiter than the radius of Earth? Assume that Jupiter and Earth are both spheres.

[The volume v of a sphere with radius r is $v = \frac{4}{3}\pi r^3$.]



14 The table shows the marks gained by 150 students taking an examination.

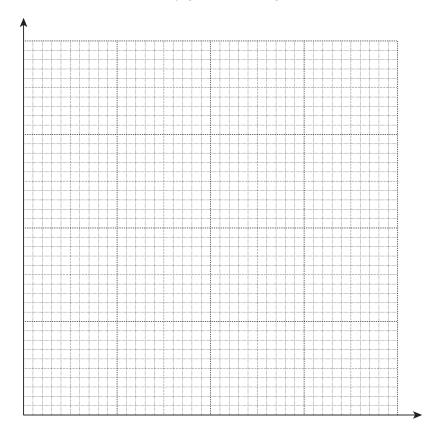
Mark (m)	0< <i>m</i> ≤10	10< <i>m</i> ≤20	20< <i>m</i> ≤30	30< <i>m</i> ≤40	40< <i>m</i> ≤50	50< <i>m</i> ≤60	60< <i>m</i> ≤70	70< <i>m</i> ≤80
Frequency	9	14	26	27	25	22	17	10

(a) (i) Construct a cumulative frequency table.

Mark (m)	<i>m</i> ≤ 10	<i>m</i> ≤ 20	<i>m</i> ≤ 30	<i>m</i> ≤ 40	<i>m</i> ≤ 50	<i>m</i> ≤ 60	<i>m</i> ≤ 70	<i>m</i> ≤ 80
Cumulative Frequency	9							150

[2]

(ii) Draw the cumulative frequency graph on the grid below.



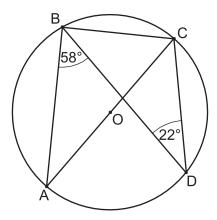
[4]

	(b)	Students are to be awarded Gold, Silver, Bronze or Fail. The students' teacher wishes to award the top 10% of students Gold, the next 60% Silver and the next 20% Bronze.	
		Use your graph to estimate the lowest mark that Silver will be awarded for.	
		(b)	[3]
	(c)	Explain why the teacher's method will not necessarily award Gold to exactly 10% of the students.	
15	At a	a constant temperature, the volume of a gas V is inversely proportional to its pressure p .	
	Ву	what percentage will the pressure of a gas change if its volume increases by 25%?	
		%	· [4]

16 A, B, C and D are points on the circumference of a circle, centre O. AC is a diameter of the circle.

Angle ABD = 58° .

Angle CDB = 22° .



Not to scale

Work out the sizes of angle ACD and ACB, giving reasons for your answers.

(a)	Angle ACD =	
		[2]
(b)	Angle ACB =	· ·
		F01

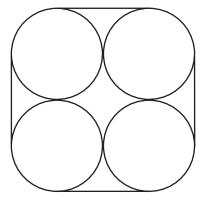
- **17** A restaurant menu has 8 starters, 12 mains and 6 desserts. A customer can choose from the following meals
 - a starter and a main,
 - a main and a dessert,
 - a starter, a main and a dessert.

Show that there are 744 different ways of choosing a meal at this restaurant.

[3]

18 Four pencils are held together with a band.

The figure below shows the bottom end of the pencils and the band.



Each of the pencils has diameter 9 mm.

Find the length of the band in this position.

..... mm **[4]**

19	A sequence is defined by the term-to-term rule $u_{n+1} = u_n^2 - 8u_n + 17$.			
		Given that $u_1 = 4$, find u_2 and u_3 .		
	(b)	(a)		
		(b)[3]		

20 (a) Express as a single fraction.

$$\frac{m+1}{n+1} - \frac{m}{n}$$

Simplify your answer.

(a))	2

(b) Using your answer to part (a), prove that if m and n are positive integers and m < n, then

$$\frac{m+1}{n+1} - \frac{m}{n} > 0.$$
 [2]

Copyright Information

OCR is committed to seeking permission to reproduce all third-party content that it uses in the assessment materials. OCR has attempted to identify and contact all copyright holders whose work is used in this paper. To avoid the issue of disclosure of answer-related information to candidates, all copyright acknowledgements are reproduced in the OCR Copyright Acknowledgements Booklet. This is produced for each series of examinations and is freely available to download from our public website (www.ocr.org.uk) after the live examination series.

If OCR has unwittingly failed to correctly acknowledge or clear any third-party content in this assessment material, OCR will be happy to correct its mistake at the earliest possible opportunity.

For queries or further information please contact the Copyright Team, First Floor, 9 Hills Road, Cambridge CB2 1GE.

OCR is part of the Cambridge Assessment Group; Cambridge Assessment is the brand name of University of Cambridge Local Examinations Syndicate (UCLES), which is itself a department of the University of Cambridge.